OWN THE HI-GROUND



THE ALL-NEW

ISUZU Hi-Lander

BS₆

STAGE 2

*Accessories shown may not be part of standard equipment.



ALL ROUNDER.



Begin every day with the absolute best, the one that can give you a headstart in any task you undertake- be it work or play, business or leisure, all you need is the all-new Hi-Lander. It has everything covered - style, comfort, safety and a superior pickup experience. Its versatile personality complements your ambitions and dreams perfectly, to let you do more of everything.


This is one pickup that you will never compromise with. Because the all-new Hi-Lander is also the all-rounder.

The all-rounder.



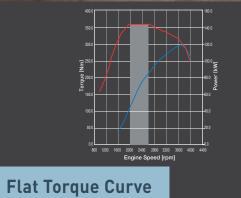
The all-new Hi-Lander has the power you need to get ahead. Whether it's work or leisure, the all-new Hi-Lander promises to make both better. This ultra-capable pickup knows its way around tough workdays and adventure-filled weekends too.





1.9L Diesel Engine with 120 kW (163 hp) Power & 360 Nm Torque







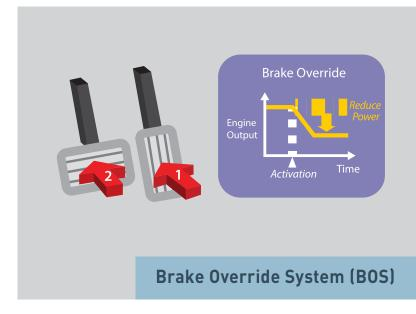
Diamond-like Carbon-coated Pistons and Injectors







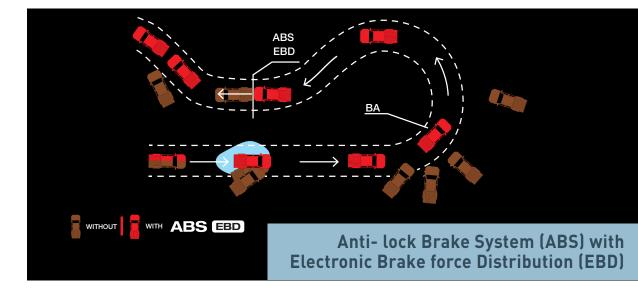






Your search for the perfect travel companion is over. Because the all-new Hi-Lander goes the extra mile to keep you safe and sound at all times. Now you will never have to compromise on your safety or that of your loved ones, ever again.








CHECK. COMFORT, CHECK.







A bold profile, a stylish look, and its rugged form give the all-new Hi-Lander an unmistakable personality. Made for the perfect first impression and going the last mile alike, the all new Hi-Lander is hard to miss, no matter the crowd.









The road can be tough, but that doesn't mean the journey has to be. The all-new Hi-Lander is the perfect combination of comfort and convenience. Making every trip, either for work or with the family, the perfect day out.

















MAKE YOUR STATEMENT







Valencia Orange

Nautilus Blue

Red Spinel Mica







Galena Grey



Black Mica



Splash White

Disclaimer-Isuzu Motors India Pvt. Ltd. ("Isuzu") reserves the right to alter or discontinue any specification or any detail of the vehicle (including interiors or approved genuine accessories) without any prior information/notice to existing or prospective customers. Isuzu also has the right to permanently or temporarily discontinue manufacturing of any vehicle or model without any prior information/notice to existing or prospective customers. The specifications and all details provided are authentic as on the date* of the printing/publication of this information. Kindly check with Isuzu Dealers for the latest/updated information on the specifications and/or any other details including details of vehicle price and approved genuine accessories. There could be slight variations in the colour of the actual vehicle body/interiors/genuine approved accessories and the colour seen in the printed photos. Kindly contact your nearest Isuzu Dealer to know and feel the exact colour of the vehicle body/interiors/genuine accessories. Certain parts of the vehicle seen in the printed photo are Accessories are not part of the vehicle being sold to the customer. Accessories have to be purchased separately. Isuzu advices to use only approved genuine accessories and not to use any non-genuine fitments. Please contact our dealers for details of approved genuine accessories/fitments. All our vehicles manufactured after 1st April 2020 are compliant with Bharat Stage 6 Stage 2 emission norms.

*Date of printing/publication: 07th April, 2023



For more information, visit us at: www.isuzu.in





SPECIFICATIONS & FEATURES

SPECIFICATIONS	
ENGINE	
Type	4 Cylinder, Common Rail, VGS Turbo Intercooled Diesel
Engine Displacement	1898 cm ³
Max Power	120 kW (163 hp) @ 377 rad/s (3600 rpm)
Max Torque	360 Nm @ 209 - 262 rad/s (2000-2500 rpm)
TRANSMISSION	
Drive Type	2WD System
No. of Speeds, Shift Type	6 Speed, Manual
SUSPENSION	
Front	Independent Double Wishbone, Coil Spring
Rear	Soft Ride, Leaf Spring
WHEEL	
Tyre Size	245/70 R16
Tyre Type	Radial, Tubeless
Rim Type	Steel
BRAKES AND STEERING	
Front Brake Type	Ventilated Disc with Twin-Pot Calipers
Rear Brake Type	Drum
Steering Type	Hydraulic Power Assist with Tilt Adjustment
DIMENSIONS	
Overall Vehicle (LxWxH)	5295 mm x 1860 mm x 1785 mm
Wheelbase	3095 mm
Deck Inner (LxWxH)	1485 mm x 1530 mm x 465 mm
Track Front/Rear	1570 mm
Seating Capacity (Incl. Driver)	5
WEIGHT	
Deck Carrying Capacity	225 kg
Kerb Weight	1835 kg

FEATURES
STYLING
Dark Grey Metallic Finish Grille
Dark Grey Metallic Finish ORVMs
Body Colored Door handles
Chrome Tailgate handles
Centre Mounted Roof Antenna
B-pillar Black-out Film
Rear Bumper
AC Air Vents with Glossy Black finish
PERFORMANCE
Isuzu Gravity Response Intelligent Platform
Powerful Engine with Flat Torque Curve
High Ride Suspension

COMFORT AND CONVENIENCE
Idle Stop System (ISS)
Automatic Climate Control Air Condition with Integrated controls
Twin-Cockpit Ergonomic Cabin Design
Central locking with key
Front Wrap-around Bucket Seat
6-way Manually Adjustable Driver seat
Adjustable Headrests
High Quality Fabric Upholstery
AC with Pollen filters
4 speakers with pre-wiring (Front door & dash)
3D Electro-luminescent Meters with Multi-information Display (MID)
Flexible Rear Seat - Foldable with 60:40 Tip-Up
Multiple Cup Holders and Storage Compartments
2 Power Outlets (Centre Console & 2 nd row Floor console)
3 USB ports
Auto down power windows
Gear Shift Indicator
Vanity Mirror on Passenger sun visor
Coat Hooks
Overhead Dome lamp
DPD & SCR Level Indicators
SAFETY AND SECURITY
Anti-skid Brake System (ABS) with Electronic Brakeforce Distribution (EBD)
Anti-skid Brake System (ABS) with Electronic Brakeforce Distribution (EBD) Emergency Brake Assist (EBA)
Anti-skid Brake System (ABS) with Electronic Brakeforce Distribution (EBD) Emergency Brake Assist (EBA) Brake Override System (BOS)
Anti-skid Brake System (ABS) with Electronic Brakeforce Distribution (EBD) Emergency Brake Assist (EBA) Brake Override System (BOS) Dual Front Airbags
Anti-skid Brake System (ABS) with Electronic Brakeforce Distribution (EBD) Emergency Brake Assist (EBA) Brake Override System (BOS) Dual Front Airbags Pre-Tensioners with Load Limiters for Front Seat Belts
Anti-skid Brake System (ABS) with Electronic Brakeforce Distribution (EBD) Emergency Brake Assist (EBA) Brake Override System (BOS) Dual Front Airbags Pre-Tensioners with Load Limiters for Front Seat Belts ISOFIX Anchorages for child Seat
Anti-skid Brake System (ABS) with Electronic Brakeforce Distribution (EBD) Emergency Brake Assist (EBA) Brake Override System (BOS) Dual Front Airbags Pre-Tensioners with Load Limiters for Front Seat Belts ISOFIX Anchorages for child Seat Rear Door Child Lock
Anti-skid Brake System (ABS) with Electronic Brakeforce Distribution (EBD) Emergency Brake Assist (EBA) Brake Override System (BOS) Dual Front Airbags Pre-Tensioners with Load Limiters for Front Seat Belts ISOFIX Anchorages for child Seat Rear Door Child Lock Engine Immobiliser
Anti-skid Brake System (ABS) with Electronic Brakeforce Distribution (EBD) Emergency Brake Assist (EBA) Brake Override System (BOS) Dual Front Airbags Pre-Tensioners with Load Limiters for Front Seat Belts ISOFIX Anchorages for child Seat Rear Door Child Lock Engine Immobiliser Pedestrian Friendly Front Fascia
Anti-skid Brake System (ABS) with Electronic Brakeforce Distribution (EBD) Emergency Brake Assist (EBA) Brake Override System (BOS) Dual Front Airbags Pre-Tensioners with Load Limiters for Front Seat Belts ISOFIX Anchorages for child Seat Rear Door Child Lock Engine Immobiliser Pedestrian Friendly Front Fascia High Tensile Steel Body with Tailor-Welded Blanks
Anti-skid Brake System (ABS) with Electronic Brakeforce Distribution (EBD) Emergency Brake Assist (EBA) Brake Override System (BOS) Dual Front Airbags Pre-Tensioners with Load Limiters for Front Seat Belts ISOFIX Anchorages for child Seat Rear Door Child Lock Engine Immobiliser Pedestrian Friendly Front Fascia High Tensile Steel Body with Tailor-Welded Blanks Side Anti-intrusion Bars
Anti-skid Brake System (ABS) with Electronic Brakeforce Distribution (EBD) Emergency Brake Assist (EBA) Brake Override System (BOS) Dual Front Airbags Pre-Tensioners with Load Limiters for Front Seat Belts ISOFIX Anchorages for child Seat Rear Door Child Lock Engine Immobiliser Pedestrian Friendly Front Fascia High Tensile Steel Body with Tailor-Welded Blanks Side Anti-intrusion Bars Chassis and Cabin with Crumple Zones
Anti-skid Brake System (ABS) with Electronic Brakeforce Distribution (EBD) Emergency Brake Assist (EBA) Brake Override System (BOS) Dual Front Airbags Pre-Tensioners with Load Limiters for Front Seat Belts ISOFIX Anchorages for child Seat Rear Door Child Lock Engine Immobiliser Pedestrian Friendly Front Fascia High Tensile Steel Body with Tailor-Welded Blanks Side Anti-intrusion Bars Chassis and Cabin with Crumple Zones Collapsible Steering Column
Anti-skid Brake System (ABS) with Electronic Brakeforce Distribution (EBD) Emergency Brake Assist (EBA) Brake Override System (BOS) Dual Front Airbags Pre-Tensioners with Load Limiters for Front Seat Belts ISOFIX Anchorages for child Seat Rear Door Child Lock Engine Immobiliser Pedestrian Friendly Front Fascia High Tensile Steel Body with Tailor-Welded Blanks Side Anti-intrusion Bars Chassis and Cabin with Crumple Zones Collapsible Steering Column Driver & Passenger Seat Belt Warning
Anti-skid Brake System (ABS) with Electronic Brakeforce Distribution (EBD) Emergency Brake Assist (EBA) Brake Override System (BOS) Dual Front Airbags Pre-Tensioners with Load Limiters for Front Seat Belts ISOFIX Anchorages for child Seat Rear Door Child Lock Engine Immobiliser Pedestrian Friendly Front Fascia High Tensile Steel Body with Tailor-Welded Blanks Side Anti-intrusion Bars Chassis and Cabin with Crumple Zones Collapsible Steering Column Driver & Passenger Seat Belt Warning Engine Cover
Anti-skid Brake System (ABS) with Electronic Brakeforce Distribution (EBD) Emergency Brake Assist (EBA) Brake Override System (BOS) Dual Front Airbags Pre-Tensioners with Load Limiters for Front Seat Belts ISOFIX Anchorages for child Seat Rear Door Child Lock Engine Immobiliser Pedestrian Friendly Front Fascia High Tensile Steel Body with Tailor-Welded Blanks Side Anti-intrusion Bars Chassis and Cabin with Crumple Zones Collapsible Steering Column Driver & Passenger Seat Belt Warning Engine Cover Wheel Cover
Anti-skid Brake System (ABS) with Electronic Brakeforce Distribution (EBD) Emergency Brake Assist (EBA) Brake Override System (BOS) Dual Front Airbags Pre-Tensioners with Load Limiters for Front Seat Belts ISOFIX Anchorages for child Seat Rear Door Child Lock Engine Immobiliser Pedestrian Friendly Front Fascia High Tensile Steel Body with Tailor-Welded Blanks Side Anti-intrusion Bars Chassis and Cabin with Crumple Zones Collapsible Steering Column Driver & Passenger Seat Belt Warning Engine Cover Wheel Cover Steel Underbody Protection
Anti-skid Brake System (ABS) with Electronic Brakeforce Distribution (EBD) Emergency Brake Assist (EBA) Brake Override System (BOS) Dual Front Airbags Pre-Tensioners with Load Limiters for Front Seat Belts ISOFIX Anchorages for child Seat Rear Door Child Lock Engine Immobiliser Pedestrian Friendly Front Fascia High Tensile Steel Body with Tailor-Welded Blanks Side Anti-intrusion Bars Chassis and Cabin with Crumple Zones Collapsible Steering Column Driver & Passenger Seat Belt Warning Engine Cover Wheel Cover


THE ALL ROUNDER. LOADED WITH ACCESSORIES.


































OVER 100 YEARS OF EXCELLENCE, ACROSS CONTINENTS.





AN UNSTOPPABLE ZEST

A true icon of Japanese automotive engineering, ISUZU is bolstered by a legacy that spans over a hundred years. With operations in 25 countries, it is a true global brand that is coveted in over 100 countries worldwide. Manufactured with the promise of 'engineered for life', today the ISUZU name is synonymous with reliability, durability and long lasting vehicles. Renowned for their fuel efficiency, ISUZU vehicles are also powerful and adventurous to the core. Staying true to this philosophy, ISUZU has grown into a brand that is adored not just by adventure seekers but also by those who believe in superior automotive engineering and unmatched style in their vehicles.

The new ISUZU Hi-Lander too embodies this promise and offers you something that no other vehicle can offer; the freedom to go on any adventure you choose while also giving your family the best in safety and comfort. So, no matter what your passions and pursuits are, with ISUZU you NEVER STOP.



ISUZU MOTORS INDIA PRIVATE LIMITED

9th Floor, Prestige Centre Court - Office Block, Nexus Vijaya Mall, No. 183, N. S. K Salai, Vadapalani, Chennai - 600 026, Tamil Nadu, India. Toll Free No.: 1800 4199 188